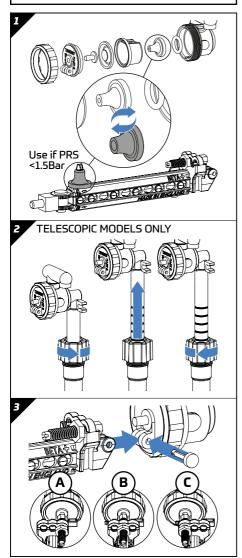
BETA+ ADJUSTABLE PART 3 FLOAT INLET VALVES

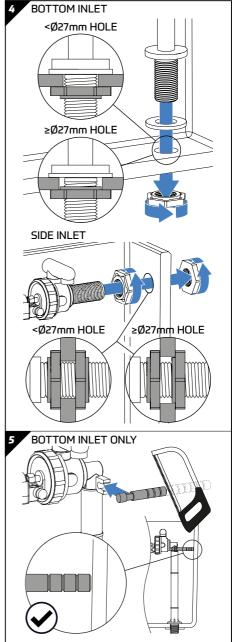
IMPORTANT NOTES

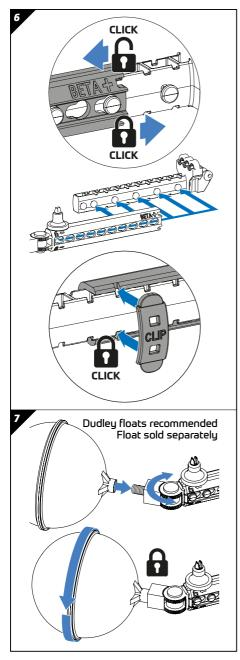
Before installation flush supply pipes and ensure cistern is clean and free from debris. For use in cold water systems only.

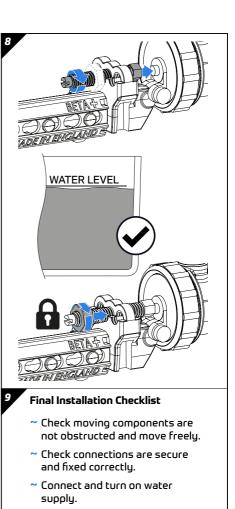
No sealing compound, paste, flux or solvent to be used in contact with plastic or rubber surfaces to avoid damage. Rubber washers will provide adequate seal. PTFE tape may be used on threads. No chemical block/additive to be used in this cistern.

Do not over-tighten plastic fasteners. Hand tight + ¼ turn is recommended and should provide an adequate seal.









- ~ Check installation for leaks.
- Check water level aligns to that marked within cistern, fine adjust if necessary.
- Hold the valve open (float down) to check overflow operation is sufficient.
- ~ Visit **www.tyde.co.uk** for service & maintenance information.

TYDE

- 295 Birmingham New Road Dudley, West Midlands United Kingdom DY1 4SJ
- A Thomas Dudley Business
- **t** +44 (0)121 557 5411
- **f** +44 (0)121 557 5345
- e info@tyde.co.uk
- **w** www.thomasdudley.co.uk/tyde

© 2020 TYDE_R372047_15124 Iss B

